

Taubman

4750 Broadway St, Kansas City, MO 64112



Tenant Design Criteria

Section S Signage Criteria Updated: February 2016



Taubman

4750 Broadway St, Kansas City, MO 64112

#### ADDENDUM LOG

October, 2009

Updated to current layout

February, 2014

Updated Primary Sign Design Requirements (s5 #11)

July, 2015

Added Digital Display language (s12)



Taubman

4750 Broadway St, Kansas City, MO 64112

### **TABLE OF CONTENTS**

#### SIGNAGE & GRAPHICS

General Signage Requirements		s4-s10
General Design	Requirements for Primary Sign	s4-s5
Primary	Signage Design	s5
Primary	Signage Examples	s6-s10
Alternate Signage		s11-s12
	nt Window Signs, Threshold Signs Signage, Blade Sign	s, s11
•	Display, Prohibited Signs/Materials, ea Calculations	s12
Sign Construction and Installation		s13
Sign Co Require	nstruction/Installation, Insurance ments	s13
Plan Submittal Guidelines		s14-s15
•	Preparation, Review Process Requirements	s14 s15

PLEASE VISIT WWW.MACERICH.COM TO VIEW
PLAN SUBMITTAL & APPROVAL PROCEDURES and
CONTRACTOR'S RULES & REGULATIONS

Section S Signage Criteria

Updated: February 2016



Taubman

4750 Broadway St, Kansas City, MO 64112

#### GENERAL SIGNAGE REQUIREMENTS

Tenant signs are vital to the successful functioning of the Shopping Center. Uncontrolled signs can create a verbal jungle and fail in their goal to communicate effectively. The ultimate goal is to produce a colorful collage of signs that tastefully inform, delight and stimulate the shopper.

All sign materials must be consistent with the design theme, enhancing the storefront and evoking a positive retail image. Due to the variety of architectural treatments within Country Club Plaza, each storefront sign will be carefully considered in relationship to its particular location. What may be appropriate in one location may not work in another. Each proposed sign will be evaluated on its originality and compatibility with neighboring signs as well as its overall image within the Shopping Center.

The Landlord reserves the right to disapprove any sign design that is not compatible with these criteria and the aesthetics of the Shopping Center. Exceptions to these specifications are extremely rare and must be approved in advance by the Landlord. As with all undertakings, the ultimate success of the Mall depends on the positive contribution of all participants.

This criteria is intended to assist you, the Tenant, during the design and construction phases of your sign. It is provided by the Landlord in the interest of maintaining a high level of design excellence throughout the Center.

This criteria is intended to harmonize with the leasing documents. It is the responsibility of the Tenant to forward a copy of these criteria to their architect, contractor and various consultants.

Landlord reserves the rights to, from time to time, make additions, deletions, revisions, etc., as may be required to the contents, specifications and attachments referenced or contained herein. No deviation from the enclosed criteria will be accepted without prior written approval from The Macerich Company.

#### **General Requirements for Primary Sign Design**

The following requirements apply to all Tenant signs:

- All primary storefront signs must be illuminated. External illumination designs are subject to Landlord approval.
- Imaginative signs utilizing a variety of materials are encouraged.
   Adaptation of current sign practices may be necessary in order to comply with these criteria.
- Sign Shop Drawings for all signs, logos and graphics are to be submitted to the Landlord for final approval prior to fabrication/ installation.
- 4. Sign wording is limited to the Tenant's trade name and shall not include specification of merchandise sold or services rendered, regard-less of the Tenant's legal name. Corporate crests, logos or insignia may be acceptable pending the Landlord's approval and provided they are part of the Tenant's name.
- 5. One sign is permitted per store frontage. Tenants occupying corner spaces may utilize one sign per elevation with a maximum of two (2) signs, or one sign on a diagonal corner.
- Signs shall be designed as an integral part of the storefront, with letter size and location proportional to the overall storefront design, and in compliance with design district criteria
- 7. Signs may project as shown in storefront conditions.
- 8. Sign height above floor: bottom of sign to be 9'-0" A.F.F. minimum.
- Letter size: proportional letter required; max allowed for height of letter is 10% of overall storefront height. Example - a storefront that is 12'-0" in height will be allowed to have a maximum letter height of 14.4".
- Letter dimensions of greater proportions may be considered if, in the Landlord's opinion, the sign design is of exceptional merit and architectural quality.



Taubman

4750 Broadway St, Kansas City, MO 64112

### GENERAL SIGNAGE REQUIREMENTS (cont'd.)

- 11. All storefront signage and lighting both interior and exterior is required to be on a separate circuit and controlled by a time clock. Storefront Signage and lighting are required to be on during operational hours and off during non-operation hours. This includes exterior building storefront signage.
- Advertising placards, banners, pennants, names, insignia, trade-marks and other descriptive material may not be attached to the storefront or glazing.
- Backlit components must be contained wholly within the depth of the letter.
- 14. Premium quality fabrications are required. Hums, flickers and light leaks are not permitted. Attachment devices, bolts, clips, threaded rods, fasteners, tubes, raceways, conduit and other mechanisms are to be concealed from public view.
- 15. Electrical raceways are not to be visible.
- 16. Signs must comply with all codes and regulations, must bear the U.L. label and must have current sign permits.
- 17. Storefront signs are to state the store name and/or logo as stated on the Lease and may not advertise or list items sold.
- 18. Tenant may use Landlord bulkhead for lateral bracing only.
- 19. Threaded rods or anchor bolts shall be used to mount sign letters spaced out from background pane. Angle clips attached to letter sides will not be permitted. All bolts, fastenings and clips shall be of hot-dipped galvanized iron, stainless steel, aluminum, brass or bronze and no black iron materials of any type shall be permitted.
- 20. All signage shall not exceed a maximum brightness of 100 foot-candles.

#### **Primary Signage Design**

The zone for Tenant's primary signage is located directly above the entry portal. Optional locations are located immediately adjacent to the entry above the display window. The following are sign types that are required:

- Reverse channel (halo letters) minimum of 3" deep and must be projected from the background.
  - All neon is to be backed by a non-reflective architectural shape.
- 2. Internally illuminated metal-face with push-through acrylic graphics.
- 3. Dimensional graphics or letterforms pinned off storefront or attached to a sign power shelf.
- Consideration will be given to internally illuminated sign housings having unique shapes with letters routed out and formed letters protruding beyond the routed ut letter.
- 5. Edge-lit, sandblasted glass (with a continuous light source).
- 6. Cast metal letters, raised or flush with fascia surface.
- 7. Gold leaf on glass or stone.
- 8. Silk-screened glass or metal panels.
- Indirect illumination or non-internally illuminated signs (artisan type panel signs).



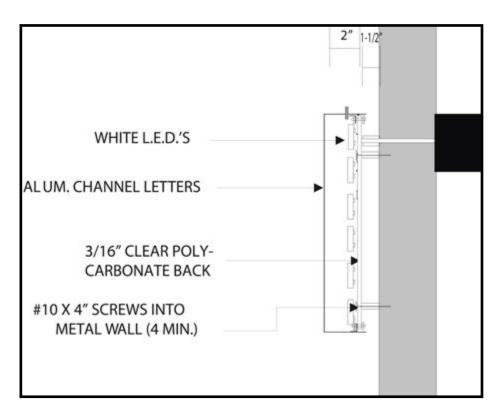
Taubman

4750 Broadway St, Kansas City, MO 64112

GENERAL SIGNAGE REQUIREMENTS (cont'd.) Primary Signage Examples

Reverse channel dimensional halo-lit letterforms.







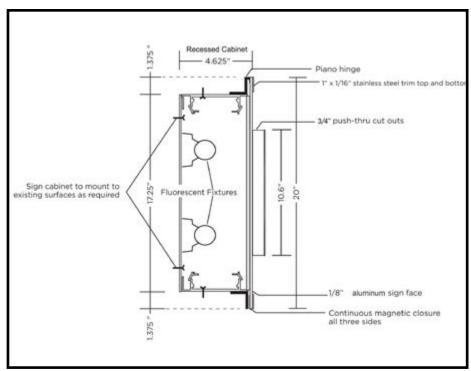
Taubman

4750 Broadway St, Kansas City, MO 64112

GENERAL SIGNAGE REQUIREMENTS (cont'd.) Primary Signage Examples

Internally illuminated metal face with push-through acrylic graphics.







Taubman

4750 Broadway St, Kansas City, MO 64112

GENERAL SIGNAGE REQUIREMENTS (cont'd.) Primary Signage Examples

Edge-lit, sandblasted glass (with a continuous light source).









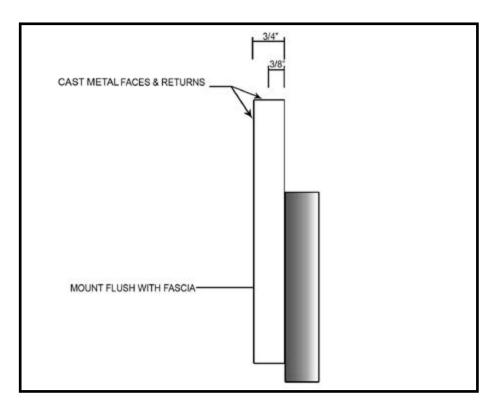
Taubman

4750 Broadway St, Kansas City, MO 64112

GENERAL SIGNAGE REQUIREMENTS (cont'd.) Primary Signage Examples

Cast metal letters, raised or flush with fascia.








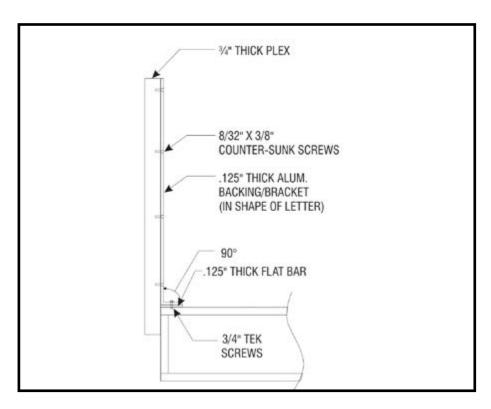
Taubman

4750 Broadway St, Kansas City, MO 64112

GENERAL SIGNAGE REQUIREMENTS (cont'd.) Primary Signage Examples

Dimensional graphics or letterforms pinned off storefront or attached to a powered signage shelf.





These photographs are representative of the signage type, not the exact Tenants of Country Club Plaza. They are examples only.

Section S Signage Criteria Updated: February 2016



Taubman

4750 Broadway St, Kansas City, MO 64112

#### ALTERNATE SIGNAGE

#### **Storefront Window Signs**

If the Tenant wishes to provide additional Tenant identity, it is to be located at the pedestrian level on the inside face of the storefront glass.

- 1. Storefront window signs may include either the Tenant's logo and name.
- 2. Glazing signs are to be translucent (similar to frosted glass), reversereading and applied directly to the interior of the glass surface.
- Tenant graphics on storefront glass shall be computer cut flat vinyl graphics (text/letter/logos)
- Maximum allowable area of signage is subject to Landlord's review and approval.
- 5. Tenant graphics/logo will be limited to a maximum of 3" in height.

#### **Threshold Signs**

In addition to storefront signs, Tenants are encouraged to incorporate signs into their entry way flooring. Landlord will review threshold signs on an individual basis.

- Threshold signs are to be graphics comprised of logos, crests and accent.
- 2. Finish is to be flush with adjacent materials and consistent with entry flooring quality.
- 3. Recommended materials are wood, tile, stone, metal and terrazzo inlays.
- 4. Threshold sign may not extend beyond the lease line into the Center.

#### **Awning Signage**

- Awning and/or canopies shall be made of glass or metal are the preferred materials of choice although fabric awnings will be considered.
- Awning signage may be considered as the main Tenant's identification at the sole discretion of the Landlord.
- 3. Additional signage in addition to the Tenant's main identification signage is subject to the sole discretion of the Landlord.

- 4. Signage may occur on the valence of the awning and may be painted or silk-screened in a contrasting color.
- 5. Wording shall be confined to Tenant's name only.
- 6. Logos are highly encouraged. Symbols applied to awnings provide a highly effective method of Tenant identity while adding color and interest to the storefront design. Logos shall be silk-screened and submitted with awning and sign drawings. Size of the logo shall be proportionate to the overall width of the awning and subject to Landlord's approval.
- 7. The lowest point of the awning or shade shall be a minimum of 8'-0" above the finished floor. It is the designer's responsibility to ensure that awnings conform to all applicable codes.
- 8. Materials such as Pana-flex, plastic or other vinyl materials shall not be permitted.
- Awnings shall be cleared and maintained in good condition at the sole expense of the Tenant.

#### Blade Sign

Subject to prior written approval of the Landlord:

- Internally illuminated blade signs are required.
- A projected or suspended (blade) sign in front of the store (if in the opinion of the Landlord additional signage is merited due to the visibility or location of the storefront sign.)
- 3. Non-illuminated signs will be considered under special circumstances.
- 4. Blade signs are required to be 9 feet above finished floor. Maximum blade sign size is 6 sq ft. Maximum projection is 3'-6" including bracket.
- Blade sign material shall be high quality material such as wood, metal
  or glass. Landlord will be sole judge as to the acceptability of materials
  and designs. No plywood or painter signs are permitted. Sign boxes and
  illuminated cabinets will not be permitted.

Tenant Design Criteria

Signage Criteria



4750 Broadway St, Kansas City, MO 64112



### ALTERNATE SIGNAGE (cont'd.)

#### **Prohibited Signs/Materials**

- 1. Internally illuminated plexi-faced channel letters.
- 2. Vacuum-formed or injection-molded plastic signs.
- 3. Cabinet or standard "can type" signs with illuminated translucent backgrounds and silhouetted letters.
- 4. Exposed skeleton neon applied directly to fascia element.
- 5. Temporary or "sales" signs attached to storefront.
- Freestanding tripod signs.
- 7. Flashing, scintillating, moving, sequencing, audible or odor producing signs.
- 8. Paper, cardboard and Styrofoam signs.
- 9. Credit card and advertising placards, decals, stickers or trademarks.
- 10. Manufacturer labels.
- 11. Carpet or rubber entry mat signs.
- 12. Internally illuminated awnings.
- 13. Other signs deemed unsuitable by the Landlord.
- 14. Signs employing unedged or uncapped plastic logos or letters with no returns and exposed fastenings.
- 15. No simulated materials (i.e., wood grained plastic laminates, Zolatone etc.) or wall covering permitted.



Taubman

4750 Broadway St, Kansas City, MO 64112

#### SIGN CONSTRUCTION AND INSTALLATION

- The Tenant is responsible for all signs, permits, power sources, connections and installations.
- 2. All raceways, transformers, ballasts, P.K. housings, conduit, boxes, electrode boxes and other wiring shall be concealed from public view.
- 3. Exposed crossovers between letters or words are not permitted.
- 4. Metal sign materials, fastenings and clips of all types, shall be hotdipped galvanized iron, stainless steel or brass. Black iron materials of any type are not permitted.
- Labels on exposed sign surfaces are not permitted, except those required by local ordinances. Any required labels must be inconspicuous.
- 6. All electrical sign components must be U.L. labeled.
- 7. Signs with visible "weep holes" (Interior Application).

#### **Insurance Requirements**

Please contact Tenant Coordination for Insurance Information.



Taubman

4750 Broadway St, Kansas City, MO 64112

#### PLAN SUBMITTAL GUIDELINES

#### **Drawing Preparation**

Tenant's Architect and Sign Contractor shall make a physical on-site inspection of the premises to verify the "as-built" location, the applicable "zone condition" and physical dimensions of the premises. Failure to do so shall be at the risk and sole expense of the Tenant.

Prior to Construction Drawings, Tenant agrees to submit fully detailed and dimensioned scaled sign drawings prepared at Tenant's expense.

Tenant's sign plans shall be prepared in full knowledge of, and compliance with, all city, county, state and national ordinances, rules and regulations.

The sign design submittal is intended to acquaint Landlord's Tenant Coordinator with Tenant's basic design intentions for the Tenant's signage and to correct any conflict with the design criteria prior to commencing with construction drawings. Simplicity and restraint in material selection is important; however, the material selection, its method of application or its detail of construction should be consistent with the criteria contained in the Design Manual for the Mall.

#### **Review Process**

Landlord's Tenant Coordinator shall review and approve Tenant's sign submittal for conformance to the Center's Design Criteria. Landlord's approval shall not be deemed to certify that Tenant's sign submittal comply with building codes and shall not relieve Tenant of the responsibility to verify all job conditions including, without limitation, dimensions, locations, clearances and property lines.

Landlord's Tenant Coordinator shall notify Tenant's Architect of the matters, if any, in which said sign drawings fail to conform to the design criteria contained within these criteria. Immediately after receipt of any such notice from the Landlord's Tenant Coordinator, Tenant's Architect/Sign Vendor shall make the necessary revisions to the drawings as required to obtain Tenant Coordinator's approval and shall resubmit the revised drawings to Landlord for approval.

#### **Incomplete Submittals**

Failure to provide the required information will be cause for return of the Tenant's submission with no review.

#### NOTE:

DRAWINGS PREPARED BY A CONTRACTOR WHO IS NOT LICENSED FOR THE DISCIPLINE IN QUESTION WILL NOT BE ACCEPTED; DRAWINGS RECEIVED VIA FACSIMILE WILL NOT BE REVIEWED. THIS IS DUE TO THE POOR IMAGE QUALITY OF THE TRANSMITTED DOCUMENTS.



4750 Broadway St, Kansas City, MO 64112



### PLAN SUBMITTAL GUIDELINES (cont'd.)

#### **Drawing Requirements**

Tenant's licensed sign contractor shall submit Sign Shop Drawings, PDF file only, directly to Landlord's Tenant Coordinator, as instructed, for approval prior to fabrication of signage. Drawings must be fully detailed and dimensioned, and shall include, but not be limited to the following information:

- Elevation of the storefront including signage and graphics; showing all doors, architectural features, etc. and fully detailed/dimensioned sections and details through the storefront.
- These fully detailed and dimensioned drawings shall be drawn to scale as noted:
  - Storefront Plan, Elevation and Sectional views at ½" scale.
  - Details of the Signage at ½" scale or larger.
  - Storefront Signage at ½" scale.
- 3. Letter style and typeface specifics. Color and finish qualities of all portions of signage.
- 4. Material specifications and thickness.
- Transformer specifications, including input and output voltage of transformers. PK housing (or other U.L. approved insulating sleeve approved by Landlord and local building codes) is required for all through wall penetrations and must be indicated on the Sign Shop Drawings. Wiring specifications.
- 6. Locations of service switches, access panels and transformers. None of these items shall be visible to the public from any portion of the Mall.
- Neon tube specifications, including color and dimension (in mm) of tubes to be used.
- 8. Type of lamps.
- 9. Mounting hardware.

Again this criteria is intended to assist you, the Tenant, during the design and construction of your sign. If you should have any questions prior to and during the submittal process please contact your Tenant Coordinator.